



## **User Manual**

**Door station unit** DR-2R



www.commax.com

COMMAX Co.,Ltd



- · Thank you for purchasing COMMAX products.
- Please carefully read this User's Guide (in particular, precautions for safety) before using a product and follow instructions to use a product exactly.
- The company is not responsible for any safety accidents caused by abnormal operation of the product.

### Contents

1. Introduction	
2. Important Safeguards	,
3. Overview	
4. Wiring and Installation	
5. Specifications	

#### 1. Introduction

Your unit is designed so it can be flush mounted on the or used. When flush mounted on the wall, the stand permils you to the unit for an gular of unit view. The model number is located on the bottom and record the serial number in the space provided below(available). Refer to these numbers whenever you call upon your COMMAX dealer regarding this product.

Model No. Serial No.

To prevent fire or shock hazard, do not expose the unit to rain or moisture.

A This symbol is intended to alert the use to the presence of uninsulated "dangerous Voltage" within the product's enclose that may be of sufficient magnitude to constitute a risk of electric shock to persons.

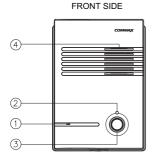
↑ This symbol is intended to alert the use to the presence of important operating and maintenance(servicing) instructions in the literature accompanying the appliance

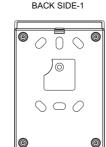


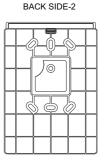
#### 2. Important Safeguards

- ▲ Damage Requiring Service : This equipment from the power source and source and refer servicing to qualified service personnel under the following conditions
  - a when the power is damaged.
  - (b) if liquid has been spoiled or objects have hallen into the unit
  - © if the equipment has been exposed to rain or water.
  - d) if the equipment has been dropped or otherwise damaged.
  - (e) when the equipment exhibits a distinct change in performance- this indicates a need for service.
- Water and Moisture: Do not use this product near water, for example, near a bath tub, wash bowl, kitchen sink, or laundry tub, in a wet basement, or near a swimming pool, and the like.
- ▲ Accessories: The product may fall, causing serious injury to a child or adult, and serious damage to the appliance. Any mounting of the manufacture's instructions, and should use a mounting accessory recommended by the manufacturer.
- Object and Liquid Entry: Never push objects of any kind into this product through openings as they may touch dangerous voltage points or short-out parts that could result in a fire or electric shock. Never spill liquid of any kind on the product.
- ▲ Lightning: For added protection for this product before a lightning storm, or when it is left unattached and un used for long periods of time, unplug it from the wall outlet and disconnect the other system. This will prevent damage to the product due to lightning and power-line surges. If you live in an ared heavily prone to lightning storms, it is recommended that you invest in power-line, telephone-line, RF cable and actuator / polarization surge protectors to protect your appliance system from possible damage

#### 3. Overview



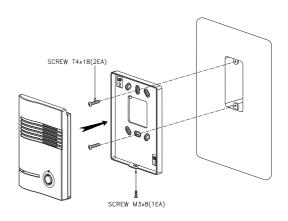




- C-MIC: transmits visitor's voice(outdoor → indoor)
  Operation status LED
  Call button: Needed to make a call to household
  - ⑤ Speaker: transmits householder's voice(indoor → outdoor)

#### 4. Wiring and Installation

- 1. Mount bracket on the wall with screws(T4 x 18). [FIG-1]
- 2. Connect the Room station cables to the door station cables [FIG-1]
- 3. Place door station on the bracket and fix it with provided screws (M3 x 8)



## 5. Specifications

MODEL	DR-2R
Wiring System (household)	DOOR PHONE 2-wire system
Communication method	Full Deplex
Rated voltage	9V == (supplied from the DOOR PHONE) (MAX 0.3W)
Operating Temperature	-10°C ~ +40°C
Dimensions (mm)	123(W)×174(H)×30.4(D)mm
Weight (g)	300g

# COMMAX

COMMAX Co.,Ltd.

513-11, Sangdaewon-dong, Jungwon-gu, Seongnam-si, Gyeonggi-do, Korea Int'l Business Dept.: Tel.; +82-31-7393-540~550 Fax.; +82-31-745-2133 Web site: www.commax.com